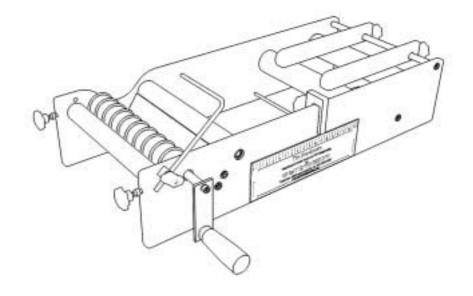


Great Engineering pty Itd

www.greatengineering.com

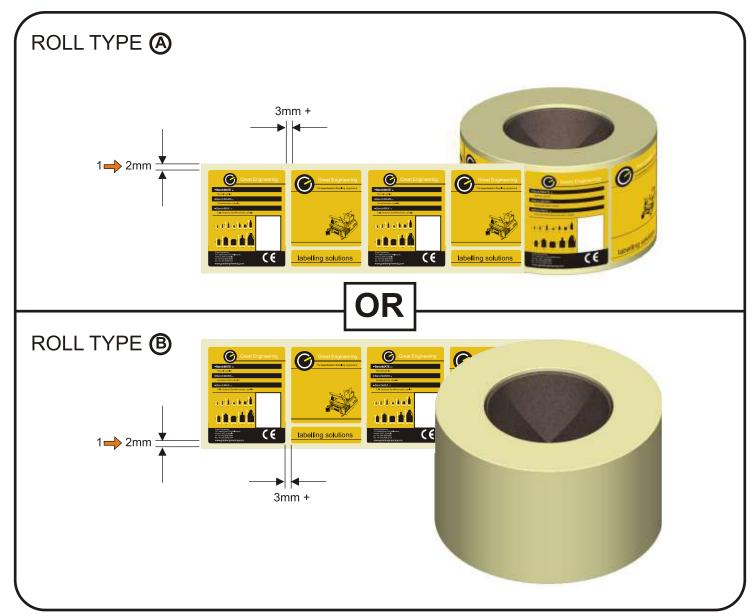
7/11 Sabre Drive, Port Melbourne Victoria, 3207, Australia Ph: +613 9646 8688 Fax: +613 9646 3144

BenchMATE manual



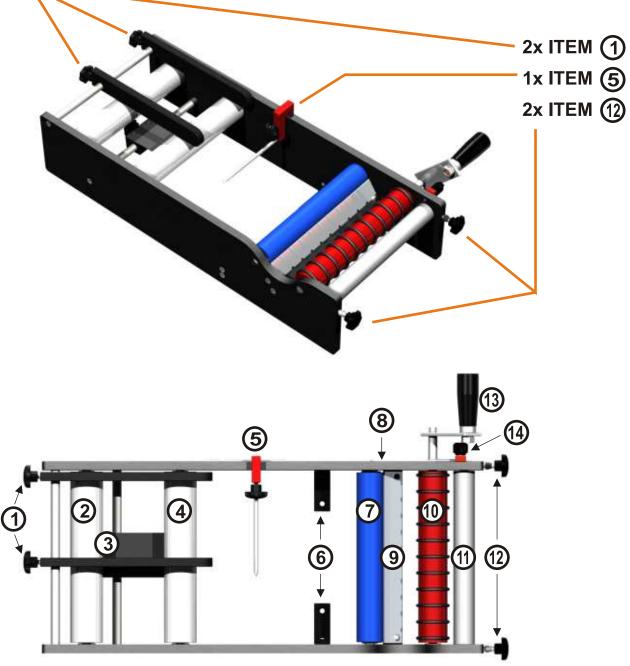
LABEL SPECIFICATIONS





COMPONENTS & SET-UP

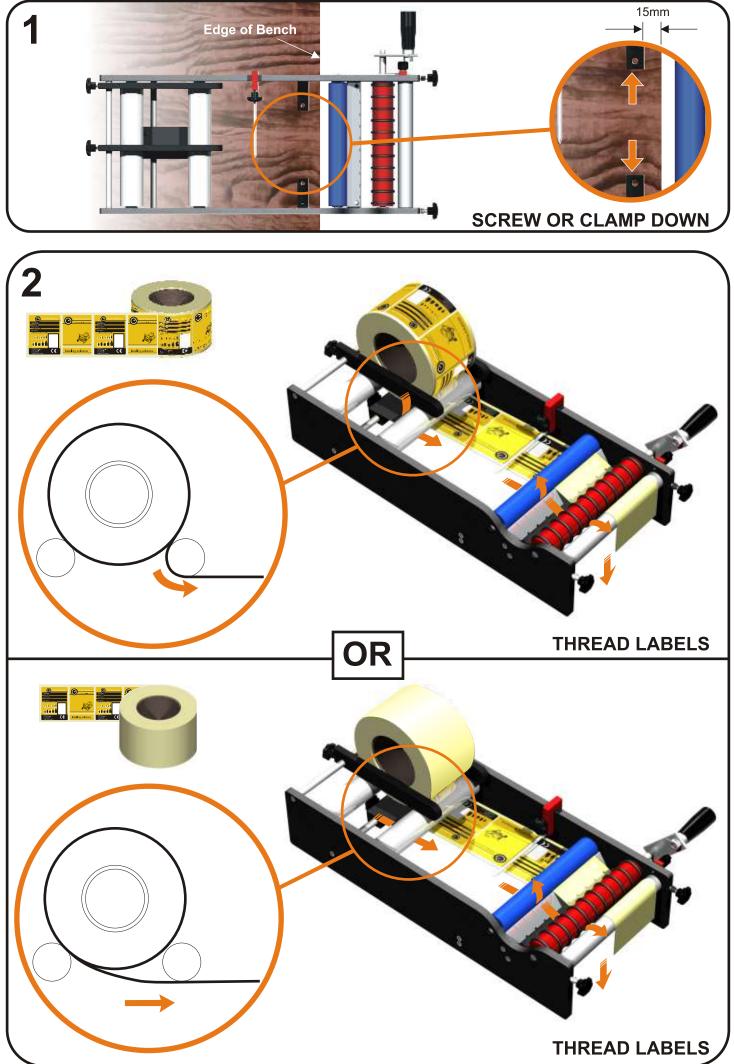
PACKING LIST ITEMS:

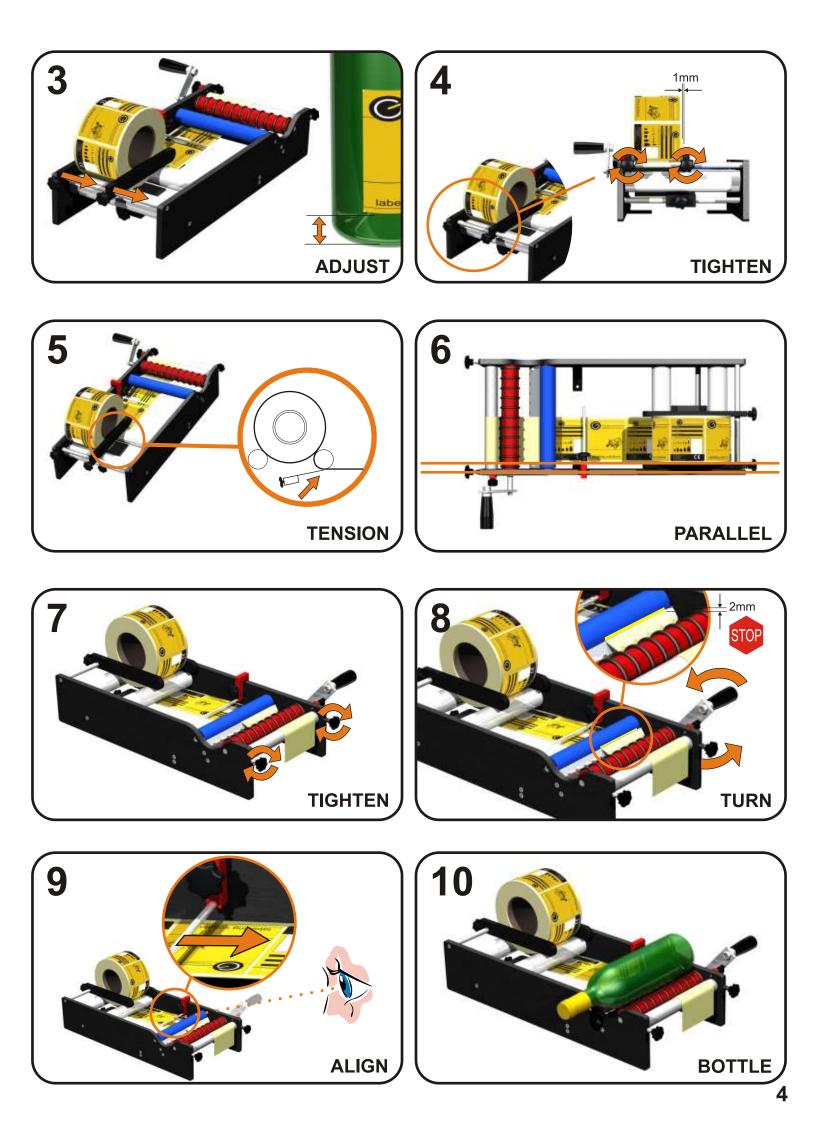


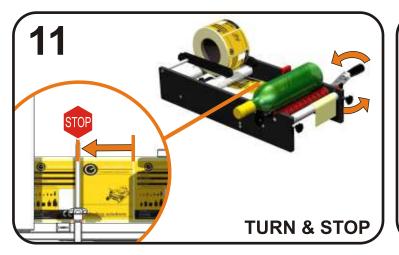
TOP VIEW

① Guide Arm Thumbscrews	Indicator 2
2 Plastic Roller 1	9 Peel Plate
3 Tensioner	1 Red Roller with O Rings
Plastic Roller 2	1 Plastic Roller 3
5 Indicator 1	12 Thumb Screws with Locnuts
6 Clamp Points	(1) Handle
Ø Blue Rubber Roller	Indicator 2 Lock-off

Video instruction = youtu.be/-oVp5QTlq7s

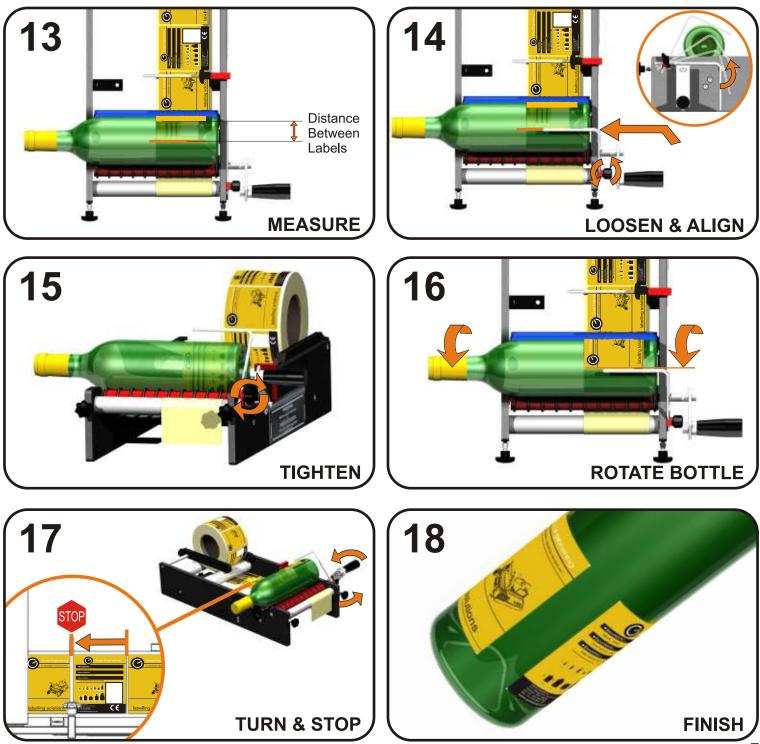




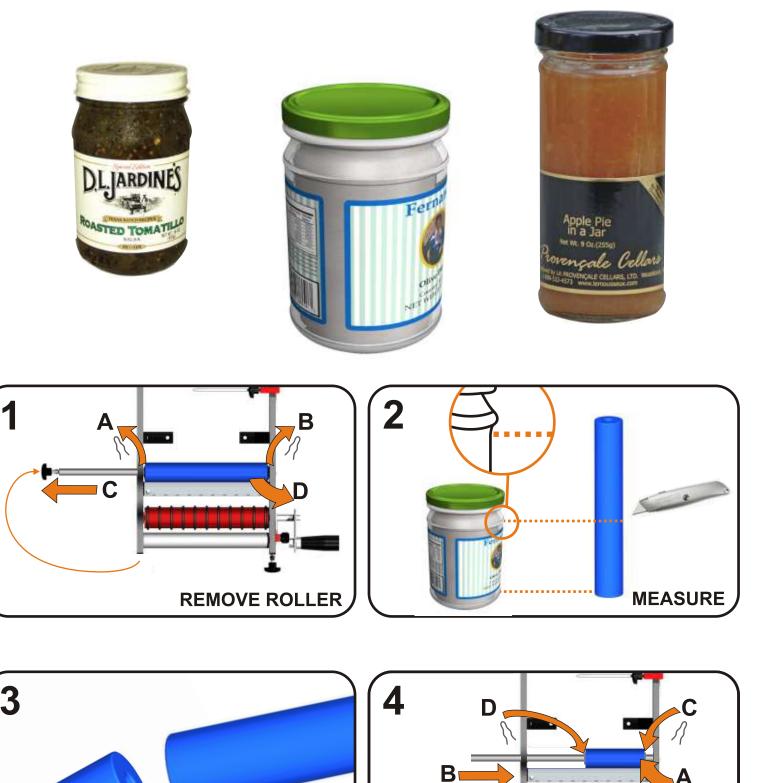




APPLYING 2ND LABEL - DISTANCED



BOTTLES WITH RECESSES

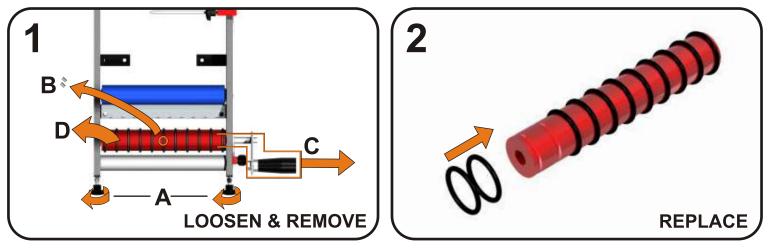


CUT ROLLER

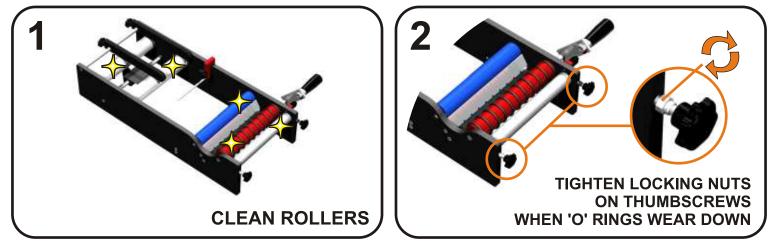
REPLACE ROLLER

MAINTENANCE

REPLACING 'O' RINGS



WEAR MAINTENANCE



The equipment supplied has been manufactured by Great Engineeing PTY LTD The warranty supplied below is the only warranty given with this equipment.

Customer Services

IMPORTANT

Please complete the attached reply card and return to Great Engineering PTY LTD immediately. If your machine is not registered, there will be a delay in providing service in the event of a warranty failure.

This offer to provide warranty services is limited to equipment manufactured or supplied by Great Engineering PTY LTD. This offer does not apply to any other products or peripheral devices which may have been supplied with your system by your dealer.

During the 12 month warranty period, Great Engineering PTY LTD will effect warranty repair, or at its option, replacement of nominated products at no charge to the owner, should they prove defective in materials or workmanship (proof of purchase required). Warranty service is provided at the Great Engineering PTY LTD Service Centre listed below. This warranty does not include the cost of transportation to or from the service centre.

EXCLUSIONS The above warranty shall not apply to defects resulting from: improper or inadequate maintenance by customer; unauthorised modification or misuse; or improper site preparation and maintenance.

To obtain warranty service, product must be returned to a Great Engineering PTY LTD service centre. Great Engineering PTY LTD may repair on-site at the option of the customer. Customers responsible for travel charges when on-site repair is requested.

Kindly fill in the Serial Number where indicated **. The serial number can be found at the back left hand side of the labeller.

**SERIAL NUMBER ____ML_____

Victorian SERVICE CENTRE

Unit 7, 11 Sabre Drive, Port Melbourne, Victoria 3207. Australia +61 3 9646 8688 or fax +61 3 9646 3144.

THIS SECTION OF THE CARD SHOULD BE RETAINED

WARRANTY REGISTRATION
**SERIAL NUMBER__ML_____

Complete this card and return to Great Engineering PTY LTD urgently in order to register your machine for WARRANTY REPAIR. Please read the attached conditions of warranty in the section retained by you. Dealers Name _____ Date of Purchase _____

Dealers Business Name ______ Date of rate date ______
Customer ______
Address ______
Suburb/Town ______
Contact name ______ Purchase date ______

Installation address of Machine (if different to above)

Please identify your Machines model and configuration, Listing all devices, together with serial numbers, below :-

FOR OFFICE USE _____

Unit 7, 11 Sabre Drive, Port Melbourne, Victoria 3207. Australia +61 3 9646 8688 or fax +61 3 9646 3144

6